

Citation: Aleksandrowicz L, Green R, Joy EJM, Smith P, Haines A (2016) The Impacts of Dietary Change on Greenhouse Gas Emissions, Land Use, Water Use, and Health: A Systematic Review. PLoS ONE 11(11): e0165797. doi:10.1371/journal. pone.0165797

Editor: Andrea S. Wiley, Indiana University Bloomington, UNITED STATES

Received: March 23, 2016

Accepted: October 18, 2016

Published: November 3, 2016

Copyright: © 2016 Aleksandrowicz et al. This is an open access article distributed under the terms of the Creative Commons Attribution License, which permits unrestricted use, distribution, and reproduction in any medium, provided the original author and source are credited.

Data Availability Statement: All relevant data are within the paper and its Supporting Information files.

Funding: This work was supported by Leverhulme Centre for Integrative Research on Agriculture and Health to LA (http://lcirah.ac.uk/). Wellcome Trust Our Planet, Our Health, Grant 103932 to RG and EJ (http://www.wellcome.ac.uk/Funding/Strategicfunding/Our-planet-our-health/index.htm). This study is part of the Sustainable and Healthy Diets in India (SAHDI) project. The funders of this study had no role in study design, data collection, data **RESEARCH ARTICLE**

The Impacts of Dietary Change on Greenhouse Gas Emissions, Land Use, Water Use, and Health: A Systematic Review

Lukasz Aleksandrowicz^{1,2}*, Rosemary Green^{1,2}, Edward J. M. Joy^{1,2}, Pete Smith³, Andy Haines^{1,4}

Dept. of Population Health, London School of Hygiene & Tropical Medicine, London, United Kingdom,
Leverhulme Centre for Integrative Research on Agriculture & Health, London, United Kingdom, 3 Institute of Biological and Environmental Sciences, University of Aberdeen, Aberdeen, United Kingdom, 4 Dept. of Social & Environmental Health Research, London School of Hygiene & Tropical Medicine, London, United Kingdom

* lukasz.aleksandrowicz@lshtm.ac.uk

Abstract

Food production is a major driver of greenhouse gas (GHG) emissions, water and land use, and dietary risk factors are contributors to non-communicable diseases. Shifts in dietary patterns can therefore potentially provide benefits for both the environment and health. However, there is uncertainty about the magnitude of these impacts, and the dietary changes necessary to achieve them. We systematically review the evidence on changes in GHG emissions, land use, and water use, from shifting current dietary intakes to environmentally sustainable dietary patterns. We find 14 common sustainable dietary patterns across reviewed studies, with reductions as high as 70–80% of GHG emissions and land use, and 50% of water use (with medians of about 20–30% for these indicators across all studies) possible by adopting sustainable dietary patterns. Reductions in environmental footprints were generally proportional to the magnitude of animal-based food restriction. Dietary shifts also yielded modest benefits in all-cause mortality risk. Our review reveals that environmental and health benefits are possible by shifting current Western diets to a variety of more sustainable dietary patterns.

Introduction

There is an urgent need to curb the degradation of natural resources and to limit global warming to less than 2°C, while providing a nutritious diet to a growing and changing world population [1, 2]. Agriculture is responsible for up to 30% of anthropogenic greenhouse gas (GHG) emissions, about 70% of freshwater use, and occupies more than one-third of all potentially cultivatable land [2, 3], with animal-based foods being particularly major contributors to these environmental changes [4]. These impacts present challenges for improving global health and development, by exacerbating climate change, driving biodiversity loss and soil degradation, and increasing freshwater scarcity [2, 5]. At the same time, dietary risk factors are major



analysis, data interpretation, or writing of the report.

Competing Interests: The authors have declared that no competing interests exist.

contributors to the burden of non-communicable diseases through inadequate intake of fruit, vegetables, nuts and seeds, and dietary fibre, together with high consumption of red and processed meat [6].

The Rockefeller Foundation-Lancet Commission on Planetary Health suggested that there is major potential for dietary changes to improve health and reduce the environmental impacts of food production [2]. The United Nations Food and Agriculture Organization (FAO) defines sustainable diets as those which are healthy, have a low environmental impact, are affordable, and culturally acceptable [7]. A growing body of research has analysed the environmental impacts in high-income countries (HICs) of adopting diets that are proposed to lower the environmental footprint of food production, often referring to these as sustainable diets [8–11]. A variety of sustainable dietary patterns have been suggested, including vegetarian and Mediterranean, as well as following national dietary recommendations. Such diets may deliver health and environmental benefits due to partial replacement of animal products with plant-based foods [8, 12], and thus, adopting sustainable diets may play an important role in achieving a number of the Sustainable Development Goals (SDGs).

However, widespread policy action is lacking on integrating environmental and nutritional priorities [13]. This may be limited by the lack of collated data and clear summaries of the environmental and health impacts of shifts to sustainable diets—with the body of research using a variety of proposed sustainable diets, and most studies focusing on only one aspect of sustainability—and therefore uncertainty about the possible magnitude of impacts.

We systematically review the evidence of the impacts of adopting sustainable diets on GHG emissions, agricultural land requirement, and water use, and compare the environmental and health effects between various types of sustainable dietary patterns. Our analysis aims to substantially expand on two previous reviews [14, 15], as a large number of studies in this area have been published since then, and we also include grey literature, and the additional indicators of water use and health impacts.

Methods

Search strategy and selection criteria

We conducted a systematic review of studies measuring the environmental impacts of shifting current average dietary intake to a variety of proposed sustainable dietary patterns, and our review is current as of 10th June 2016. We followed PRISMA quality guidelines [16]. The environmental impacts we considered were GHG emissions, land use and water use. Scopus, Pro-Quest, PubMed, Web of Science, and Science Direct databases were searched for articles. Peerreviewed studies with English-language abstracts from any region were eligible, as well as grey literature such as conference abstracts and reports. Studies were screened for inclusion independently by two reviewers (LA, EJ), and were reviewed for other relevant references (Fig 1).

Inclusion criteria for studies were as follows: quantifying changes in GHG emissions, land use, or water use, between average population-level dietary intake and proposed sustainable dietary patterns; using dietary or consumer expenditure surveys, or food balance sheets to inform the baseline diets; and, using baseline dietary data from 1995 onwards. The three environmental indicators were selected based on an initial screening of available indicators in the literature. Studies were excluded if they evaluated the impacts of single food items or meals rather than dietary patterns, or used alternative diets targeting meat or dairy reduction without compensating for this decrease in energy intake with intake of other foods. Our literature search identified a related theme of research on carbon taxes, which have been proposed as a tool to reduce GHG emissions through influencing consumer food choice and therefore dietary patterns. We did not include these studies in our main analysis as the resulting diets did not

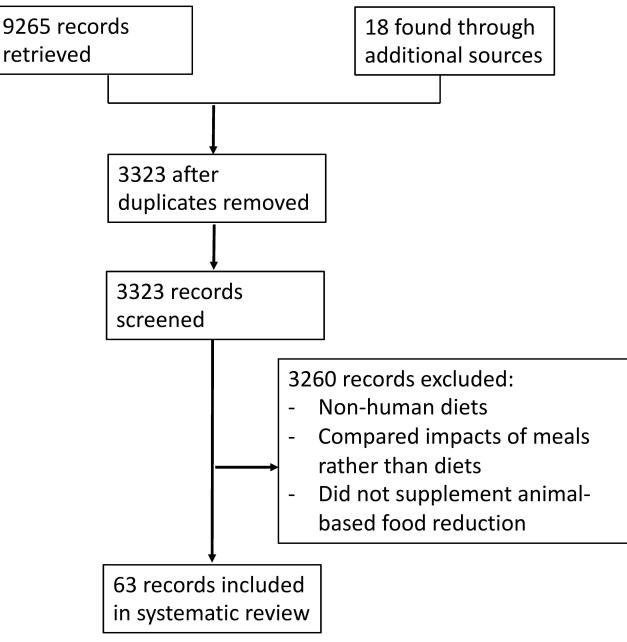


Fig 1. Selection of eligible studies.

PLOS ONE

doi:10.1371/journal.pone.0165797.g001

fully align with the common dietary patterns found across all other retrieved studies. However, the discussion section summarises findings from the studies that investigated the effect of carbon taxes on dietary GHG emissions.

The following parameters were extracted from studies: country or region, year of baseline diet, methods and sources of environmental impact data, type of sustainable diet(s) measured, environmental impacts of baseline and sustainable diets, if GHG emissions included those from land use change, health impacts, degree of change for the sustainable diet (e.g., amount of meat reduction), whether sustainable dietary patterns were self-selected within studies (dietary

patterns as eaten by study participants, as opposed to modelled or designed by study authors), and energy content of baseline and sustainable diets.

Analysis and quality assessment

Average population-level intakes in the reviewed studies were taken as the baseline diet, with each comparison between a baseline diet and a given sustainable diet categorised as an individual scenario. In each scenario, differences in environmental impacts between baseline and sustainable diets were quantified as the relative differences in carbon dioxide-equivalent GHG emissions (kg CO₂eq/capita/year, which is an adjusted indicator including CO₂, N₂O, and CH_4), land use (m²/capita/year), and water use (L/capita/day). Where studies reported impacts in absolute amounts, we converted these to relative differences. Impacts were stratified by sustainable dietary pattern type, and by environmental indicator. Environmental impact data using life cycle analysis (LCA) often do not include measures of variance, and therefore the reviewed studies did not provide confidence intervals for environmental impacts. Impacts did also not include systemic environmental feedbacks. Differences in environmental impacts between diet types were assessed using medians, and visualised using box and whisker blots. We converted any health effects originally reported in absolute terms to relative changes, by using appropriate population totals from the Global Burden of Disease Study [17]. We used a sign test to check if the number of instances where the direction of impact changed after adopting sustainable diets was statistically significantly different than what would be expected due to chance alone.

Study quality was assessed through three requirements: modelling the baseline diet on dietary intake surveys rather than food availability or expenditure; a description of the source and methods of the environmental impact data used; and that differences in the energy content of baseline and sustainable diets were within 5%. This latter cut-off was used as as some studies aimed for an isocaloric design between compared diets, but due to modeling logistics, some minor caloric differences remained. These quality measures were selected since food balance sheets or expenditure-based surveys may differentially under- or over-estimate consumption of certain food groups [18], while the effect of not standardising calories may attribute environmental impacts to a reduction in absolute food intake rather than choice of food type. The potential for bias in the results was assessed by removing those studies that did not meet the above requirements, and using Spearman coefficients to compare the ranking of sustainable diet types before and after removal of studies, as well as a sign test for the direction of impact.

The review protocol, with additional information and specific search terms, is available in <u>S1 File</u>. Analyses were performed, and graphs made, using STATA version 14.

Results

A total of 210 scenarios were extracted from 63 studies. Of these, 204 scenarios were modelled on national-level diets in HICs, one on a city in a middle-income country, and five on global dietary patterns (S1a–S1c Table) [8–11, 19–77]. Fourteen studies came from grey literature. Fourteen sustainable dietary patterns were proposed: vegetarian, vegan, pescatarian, replacing ruminant with monogastric meat, balanced energy intake, following healthy guidelines, Mediterranean diet, New Nordic diet, and meat reduction, with other sub-scenarios such as type of food supplemented by meat reduction, and healthy guidelines with further optimisation (Table 1). Several studies designed sustainable diets by starting with national healthy guidelines and optimised the balance of foods further, through linear programming [9, 11, 53, 56, 63, 66, 72, 75] or manually [32, 34, 38, 45, 54, 55, 59, 67], to generate additional environmental benefits; these scenarios have been termed "healthy guidelines plus further optimisation". Balanced

	ONE
--	-----

Sustainable diet type	Environmental impact			
	GHG emissions	Land use	Water use	
Vegan	14	6	1	
Vegetarian	20	7	9	
Ruminants replaced by monogastric meat	6	1		
Ruminants replaced by monogastric + no dairy	1	-	-	
Meat partially replaced by plant-based food	8	4	-	
Meat partially replaced by dairy products	3	1	-	
Meat partially replaced by mixed food	7	1	-	
Meat + dairy partially replaced by plant-based food	5	3	3	
Balanced energy intake	6	2	1	
Healthy guidelines	21	10	9	
Healthy guidelines + further optimisation	16	5	4	
Mediterranean	8	5	4	
New Nordic Diet	3	1	-	
Pescatarian	6	4	2	
Total	124	52	34	

Table 1. Description of the number of reviewed scenarios, by type of sustainable dietary pattern and environmental indicator.

doi:10.1371/journal.pone.0165797.t001

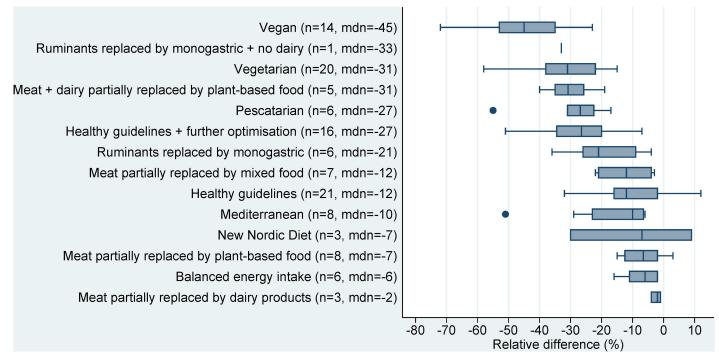
energy intake were scenarios where the average current diet was scaled down to recommended caloric intakes without changing the mix of food groups eaten. The category of meat replacement with mixed foods indicates dairy and plant-based food.

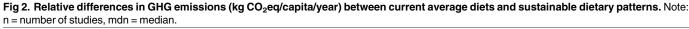
Of the 210 scenarios, 197 showed a reduction in environmental impacts when switching from baseline to alternative dietary patterns (sign test: p<0.0001), while thirteen scenarios showed an increase or no impact. The median changes in GHG emissions, land use, and water use, across all sustainable diet types, were -22%, -28%, and -18%, respectively. The largest environmental benefits across indicators were seen in those diets which most reduced the amount of animal-based foods, such as vegan (first place in terms of benefits for two environmental indicators), vegetarian (first place for one indicator), and pescatarian (second and third place for two indicators).

The ranking of sustainable diet types showed similar trends for land use and GHG emissions, with vegan diets having the greatest median reductions for both indicators (-45% and -51%, respectively), and scenarios of balanced energy intake or meat partly replaced with dairy, having the least benefit. Although the water use scenarios had smaller sample sizes, they showed somewhat similar trends across sustainable diet types, with vegetarian diets having the largest benefit (median -37%), though with the notable exception of the single vegan scenario showing an increase in water use (+107%) (Figs 2–4).

We assessed the sensitivity of our findings to study quality. Excluding papers that did not meet the three quality criteria resulted in minor differences in findings. The overall direction of impact did not change (sign test: p = 0.5), and the ranking of sustainable diet types had strong correlation with the full list of studies for GHG emissions and land use (Spearman's rho: 0.93, p<0.0001; 0.83, p = 0.003, respectively). The correlation between rankings was not significant for water use (Spearman's rho: 0.20, p = 0.8); this was likely due to the number of scenarios decreasing from 34 to 4 when removing lower-quality studies (S2 Table). The magnitude of environmental impacts for diets stayed similar (S1a–S1c Fig). Excluding grey literature sources had little effect, with the overall ranking of sustainable dietary patterns showing almost no change across the environmental indicators (sign test: p = 0.21; Spearman's rho: 0.96–1.0, p<0.0001), (S2 Table, S2a–S2c Fig).







doi:10.1371/journal.pone.0165797.g002

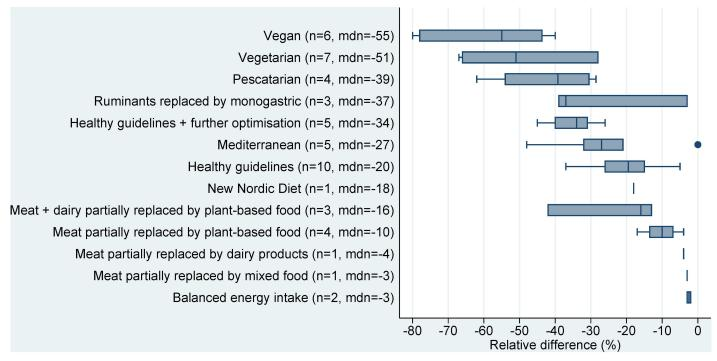


Fig 3. Relative differences in land use (m²/capita/year) between current average diets and sustainable dietary patterns. Note: n = number of studies, mdn = median.

doi:10.1371/journal.pone.0165797.g003



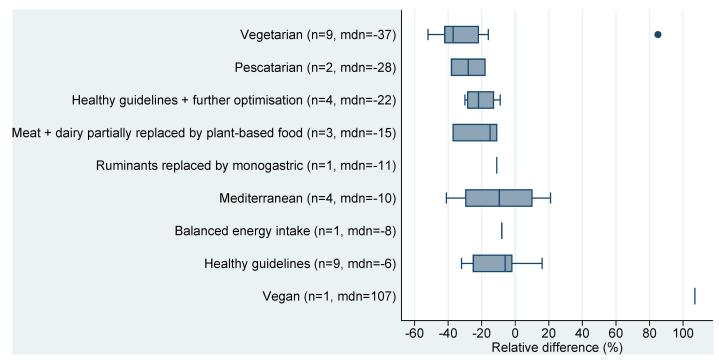


Fig 4. Relative differences in water use (L/capita/day) between current average diets and sustainable dietary patterns. Note: n = number of studies, mdn = median. The lower and upper bounds of the boxes represent the 1st and 3rd quartiles, respectively, and the line within is the median. Whiskers show the minimum and maximum range, excluding outliers, which are shown as dots, and represent values more than 1.5 times the 1st and 3rd quartiles.

doi:10.1371/journal.pone.0165797.g004

Analyses of the health effects of sustainable diets were limited. Within the seven studies reporting health effects of adopting sustainable diets, 11 out of the 14 sustainable diet types were modelled, with a single estimate of all-cause health impacts for all but two of the 11 diet types. Most studies assessed the reduction in mortality risk from adopting a sustainable diet, either by all-cause or cause-specific mortality (Table 2). All studies showed positive health effects, ranging from <1% reduction in estimated mortality risk for vegetarian diets, to 19% for vegan diets, though some of these were not statistically significant. The magnitude of health effects across the sustainable dietary patterns did not show a statistical association with that of environmental benefit.

Discussion

Our review showed that reductions above 70% of GHG emissions and land use, and 50% of water use, could be achieved by shifting typical Western diets to more environmentally sustainable dietary patterns. Medians of these impacts across all studies suggest possible reductions of between 20–30%. This review is the most recent and comprehensive to date, and the first to compare impacts across GHG emissions, land use, and water use. This work supports the conclusions of previous reviews in this area[14, 15] which also pointed to the potential for reductions in GHG emissions and land use from dietary change. However, our review substantially expands the number of studies and dietary patterns assessed, and includes grey literature. Our use of multiple environmental indicators also highlights possible trade-offs across the proposed dietary patterns, both in magnitude and direction of the environmental impacts.

Underlying environmental data in the studies (where shown) on the land use, GHG emissions, and water use impacts from the production of food items showed decreasing impacts,



Study		Country	Sustainable diet type	Health indicator	Change in health indicator (95% CI)*
Sabate 2015	74	US/Canada	Vegan	All-cause mortality rate	19.2%
Soret 2014	50	US/Canada	Vegetarian	All-cause mortality risk	9% (0–17)
Tilman 2014	8	Globally	Vegetarian	All-cause mortality risk	<1% (0–2)**
Sabate 2015	74	US	Vegetarian	All-cause mortality rate	15.9%
Aston 2012	21	UK	Meat partially replaced by mixed food	CHD risk (men)	9.7% (-3.5–22)
Aston 2012	21	UK	Meat partially replaced by mixed food	CHD risk (women)	6.4% (-1.8–14.3)
Aston 2012	21	UK	Meat partially replaced by mixed food	Diabetes mellitus risk (men)	12% (-4.5–22.7)
Aston 2012	21	UK	Meat partially replaced by mixed food	Diabetes mellitus risk (women)	7.5% (0.5–14.5)
Aston 2012	21	UK	Meat partially replaced by mixed food	Colorectal cancer risk (men)	12.2% (6.4–18.0)
Aston 2012	21	UK	Meat partially replaced by mixed food	Colorectal cancer risk (women)	7.7% (4.0–11.3)
Soret 2014	50	US/Canada	Meat partially replaced by mixed food	All-cause mortality risk	14% (4–23)
Sabate 2015	74	US/Canada	Meat partially replaced by mixed food	All-cause mortality rate	7.2%
Biesbroek 2014	25	Netherlands	Meat partially replaced by plant-based food	All-cause mortality risk	10% (3–16)
Biesbroek 2014	25	Netherlands	Meat partially replaced by dairy	All-cause mortality risk	6% (-4-14)
Tilman 2014	8	Globally	Mediterranean	All-cause mortality risk	18% (17–19)
Sabate 2015	74	US/Canada	Pescatarian	All-cause mortality rate	17.6%
Milner 2015	79	UK	Healthy guidelines	Years of life lost+	6%
Milner 2015	79	UK	Healthy guidelines + further optimisation	Years of life lost+	7%
Scarborough 2012	80	UK	Meat, dairy partially replaced by plant-based food	Deaths averted	6%
Scarborough 2012	80	UK	Ruminants replaced by monogastric	Deaths averted	<1%

*Percentages refer to reductions in health indicators, except for deaths averted

**Mortality risk reduction by cause: cancer 10%, coronary heart disease 20%, type 2 diabetes 42%

⁺Years of life lost, at year 30 (after adoption of the sustainable diet scenario)

doi:10.1371/journal.pone.0165797.t002

from greatest to least, across ruminant meat, other meat, dairy, and plant-based foods [9, 23, 24, 32, 39, 46, 51, 60, 78]. Therefore, the large majority of scenarios showed decreased environmental footprints from replacement of plant- with animal-based foods. However, we note some exceptions. Eleven scenarios out of 210 showed higher environmental impacts of shifts to sustainable diets [32, 38, 55, 60, 62, 63, 73], with two scenarios having no effect [60, 63]. In some studies, the underlying data on environmental footprints for plant-based foods were similar to or higher than for some meats (e.g. water use per calorie of nuts, fruits and vegetables being higher than several animal-based foods [38, 62]). Therefore, replacing calories from meat reduction scenarios with increased plant-based foods produced higher water footprints or GHG emissions in some cases [38, 55, 60, 62, 73]. A more thorough review of GHG impacts across food items by Tilman and Clark confirms these overall trends and possible exceptions [8], though comparisons of impacts between any specific food items are likely to vary by region and food production context. The make-up of the alternative dietary patterns was also a factor in instances of higher environmental impacts. For example, in studies assessing shifts to US dietary guidelines [33, 62], increases in footprints appeared to be driven in part by the particular US recommendations to greatly increase dairy intake. In Vieux et al., meat reduction supplemented isocalorically by fruit and vegetables showed an increase in emissions, while a secondary scenario (and arguably more realistic) of replacement with mixed foods (grains,

vegetables, and dairy) saw a net decrease [60]. Such scenarios highlight some of the complexity involved in assessing environmental sustainability of diets, and the context- and region-specific nature of such assessments.

Studies modelling the health impacts of shifts from typical Western diets to sustainable dietary patterns showed modest health gains from reductions in mortality rates and risks [8, 21, 25, 50, 79, 80]. There was no statistical association between the magnitude of environmental and health benefits, though the number of studies modelling health scenarios was limited. A recent review of health impacts of low-carbon diets confirms our findings [81]. The health benefits of sustainable diets may derive from increases in fruit and vegetable consumption and reductions in red and processed meat [6], as well as lower overall calorie intake for those individuals at risk of over-nutrition. However, health and environmental priorities may not always converge, for example, as sugar may have low environmental impacts per calorie relative to other foods, and some fruit or vegetables may have higher GHG emissions per calorie than dairy and non-ruminant meats [39, 46, 60, 78]. Intake of fish, the consumption of which is still below recommended levels in many regions, will also have to be reconciled with the fragility of many global wild-catch fisheries and unsustainable practices in aquaculture [82].

This review had several limitations. The available studies were from a narrow range of HICs with different baseline dietary patterns, and used largely HIC-specific environmental data sources. The results may therefore only be generalizable to HICs. The data on environmental impacts did not provide measures of variance, and we were limited to graphical and non-parametric statistical methods to assess the differences between sustainable dietary patterns. We were also unable to rule out any effects of publication bias in the literature. The use of environmental indicators varied across studies, such as whether blue, green or grey water (or a combination) was used, and whether GHG emissions included the often significant emissions from land use change. Our use of relative differences in the analysis helped to accommodate some of the differences in methodology across studies, and despite this heterogeneity, our resulting median impacts produced internally consistent and plausible trends; for example, vegan diets having greater reductions in GHG emissions than vegetarian; greater benefits from reducing meat and dairy consumption compared to meat alone; and replacing meat with dairy having little benefit.

There is an increasing body of evidence on which to base the integration of environmental priorities into dietary recommendations. Several of these dietary patterns are already promoted through public health efforts, such as the healthy dietary guidelines, the Mediterranean diet [83, 84], and the New Nordic Diet [85]. Brazil and Sweden have also recently made efforts to add environmental priorities into dietary guidelines [86, 87]. Additionally, our literature search retrieved studies measuring environmental impacts of potential dietary shifts resulting from carbon taxes on food products [88–91]. These studies calculated reductions in GHG emissions on average of about 6–9%, supporting our conclusions that dietary change can reduce environmental impacts, and offering a policy route for achieving these aims.

Several considerations regarding environmentally sustainable eating are worth noting. Firstly, the production of food (i.e. the growing of crops and raising of livestock) is the primary driver of environmental impacts, as opposed to later stages such as transport and processing [92, 93]. While local and seasonal diets have advantages such as protecting local economies and crop diversity, efforts to reduce dietary-related environmental impacts should focus on reducing animal-based foods in high-consuming societies.

However, complete removal of animal-source foods is not realistic in many cultures and may have important health implications. Meat and dairy are high-quality sources of protein and micronutrients, and ensuring adequate bioavailable supply of these is essential for public health [94]. This review has largely focused on population-level intake, and further work

should consider dietary requirements of sub-population groups, including children and women of child-bearing age. Moderate consumption of pork and poultry may be consistent with a more sustainable diet, as these have lower environmental impacts than ruminant meat. Additionally, raising of livestock in some regions allows humans to derive nutritional benefit from non-arable land, or to utilize crop residues and food waste [95].

Lastly, shifts to sustainable diets must be affordable and desirable for consumers. Studies have shown that large reductions in GHG emissions are possible without complete exclusion of animal products [9], and studies using self-selected sustainable diets imply these could be culturally appropriate for at least some individuals [24, 27, 49, 50, 96]. However, extending these patterns to the majority of the population will require large efforts. In HICs, healthy foods are often more expensive than unhealthy ones [97], and rebalancing these relative prices will be critical to help steer consumers towards more sustainable choices [98].

Our estimates would benefit greatly from more comprehensive data, and further work should generate regional and food-specific environmental impacts, including for fisheries and aquaculture, as well as measures of variance. A limited number of studies calculated a reduction in nitrogen and phosphorus water contamination from sustainable eating patterns [10, 52], and further studies on these and other indicators are required. The resilience of sustainable diets to future environmental changes, such as rainfall patterns and the effect of rising carbon dioxide on nutritional quality of food, needs to be assessed [99]. Little is also known about the environmental impacts of different dietary patterns in low- and middle-income countries. The reviewed diets cannot be designated sustainable in an absolute sense, as this will depend on population growth, evidence about planetary boundaries, and assumptions about other environmental trends [2], and more work is necessary to define sustainable diets along a more comprehensive range of environmental, economic and social indicators.

The impacts of sustainable diets are linked to a number of SDGs, including goals on sustainable agricultural practices, health, water use, and climate change. Promotion and uptake of these diets could therefore offer a route, along with other strategies, to achieving several of the SDGs.

Across a large and heterogeneous set of studies, several policy implications are clear: environmental benefits are possible in HICs from shifting current diets to a variety of more sustainable dietary patterns; environmental benefits are largely proportional to the magnitude of meat (particularly from ruminants) and dairy reduction; and a redoubling of efforts to promote the uptake of diets that support these changes could bring environmental and health benefits.

Supporting Information

S1 Fig. A-C. Relative difference in A) GHG emissions (kg $CO_2eq/capita/year$), B) land use (m²/capita/year), and C) water use (L/capita/day), between current average diets and sustainable dietary patterns, after excluding studies that did not meet quality criteria. (DOCX)

S2 Fig. A-C. Relative difference in A) GHG emissions (kg $CO_2eq/capita/year$), B) land use (m²/capita/year), and C) water use (L/capita/day), between current average diets and sustainable dietary patterns, after excluding grey literature. (DOCX)

S1 File. Systematic review protocol. (DOCX)

S1 Table. A-C. Included studies, study details, and environmental impacts for GHG emissions, land use, and water use.

(XLSX)

S2 Table. Number of sustainable diet types showing greater, lower, or neutral environmental impacts, and Spearman's coefficients, after removal of grey literature and studies that did not meet quality criteria. (XLSX)

Acknowledgments

LA, RG and AH designed the study protocol. LA analysed the data and drafted the paper. LA and EJ reviewed the literature. All authors were involved in data interpretation, critical revisions of the paper, and approved the final version.

Author Contributions

Conceptualization: LA RG AH.

Formal analysis: LA.

Investigation: LA EJ.

Methodology: LA RG AH.

Supervision: RG AH.

Visualization: LA.

Writing – original draft: LA.

Writing - review & editing: LA RG AH EJ PS.

References

- United Nations Framework Convention on Climate Change. 2015. <u>http://newsroom.unfccc.int/unfccc-newsroom/finale-cop21/</u> (Accessed 16 February 2015).
- 2. Whitmee S, Haines A, Beyrer C, Boltz F, Capon AG, de Souza Dias BF, et al. Safeguarding human health in the Anthropocene epoch: report of The Rockefeller Foundation-Lancet Commission on planetary health. Lancet. 2015; 386:1973–2028. doi: 10.1016/S0140-6736(15)60901-1 PMID: 26188744
- 3. Smith P, Bustamante M, Ahammad H, Clark H, Dong H, Elsiddig EA, et al. Agriculture, Forestry and Other Land Use (AFOLU). In: Edenhofer O, Pichs-Madruga R, Sokona Y, Farahani E, Kadner S, Seyboth K, et al., editors. Climate Change 2014: Mitigation of Climate Change: Contribution of Working Group III to the Fifth Assessment Report of the Intergovernmental Panel on Climate Change. Cambridge, United Kingdom, and New York City, USA: Cambridge University Press; 2014. p. 811–922.
- Herrero M, Havlík P, Valin H, Notenbaert A, Rufino M, Thornton P, et al. Biomass use, production, feed efficiencies, and greenhouse gas emissions from global livestock systems. PNAS. 2013; 110:20888– 93. doi: 10.1073/pnas.1308149110 PMID: 24344273
- 5. Butler CD. Climate change and global health: a new conceptual framework—mini review. CAB Rev. 2014;9:No. 027.
- Lim SS, Vos T, Flaxman AD, Danaei G, Shibuya K, Adair-Rohani H, et al. A comparative risk assessment of burden of disease and injury attributable to 67 risk factors and risk factor clusters in 21 regions, 1990–2010: a systematic analysis for the Global Burden of Disease Study 2010. Lancet. 2012; 380 (9859):2224–60. doi: 10.1016/S0140-6736(12)61766-8 PMID: 23245609
- 7. Food and Agriculture Organisation, editor Sustainable diets and biodiversity: direction and solutsion for policy, research and action. Proceedings of the International Scientific Symposium: Biodiversity and Sustainable Diets United Against Hunger; 2010; Rome: FA.

- Tilman D, Clark M. Global diets link environmental sustainability and human health. Nature. 2014; 515 (7528):518–22. doi: 10.1038/nature13959 PMID: 25383533
- Green R, Milner J, Dangour AD, Haines A, Chalabi Z, Markandya A, et al. The potential to reduce greenhouse gas emissions in the UK through healthy and realistic dietary change. Climatic Change. 2015; 129:253–65.
- Westhoek H, Lesschen JP, Rood T, Wagner S, De Marco A, Murphy-Bokern D, et al. Food choices, health and environment: Effects of cutting Europe's meat and dairy intake. Global Environmental Change. 2014; 26(1):196–205.
- 11. Macdiarmid JI, Kyle J, Horgan GW, Loe J, Fyfe C, Johnstone A, et al. Sustainable diets for the future: can we contribute to reducing greenhouse gas emissions by eating a healthy diet? The American Journal of Clinical Nutrition. 2012; 96(3):632. doi: 10.3945/ajcn.112.038729 PMID: 22854399
- Pradhan P, Reusser DE, Kropp JP. Embodied greenhouse gas emissions in diets. Plos One. 2013; 8 (5):e62228. doi: 10.1371/journal.pone.0062228 PMID: 23700408
- Watts N, Adger WN, Agnolucci P, Blackstock J, Byass P, Cai W, et al. Health and climate change: policy responses to protect public health. Lancet. 2015; 386:1861–914. doi: 10.1016/S0140-6736(15) 60854-6 PMID: 26111439
- 14. Hallström E, Carlsson-Kanyama A, Börjesson P. Environmental impact of dietary change: a systematic review. Journal of Cleaner Production. 2015; 91:1–11.
- Joyce A, Hallett J, Hannelly T, Carey G. The impact of nutritional choices on global warming and policy implications: examining the link between dietary choices and greenhouse gas emissions. Energy and Emission Control Technologies 2014; 2:33–43.
- Moher D, Shamseer L, Clarke M, Ghersi D, Liberati A, Petticrew M, et al. Preferred reporting items for systematic review and meta-analysis protocols (PRISMA-P) 2015 statement. Syst Rev. 2015; 4:1. doi: 10.1186/2046-4053-4-1 PMID: 25554246
- GBD 2013 Mortality and Causes of Death Collaborators. Global, regional, and national age-sex specific all-cause and cause-specific mortality for 240 causes of death, 1990–2013: a systematic analysis for the Global Burden of Disease Study 2013. Lancet. 2015; 385(9963):117–71. doi: 10.1016/S0140-6736(14)61682-2 PMID: 25530442
- Del Gobbo LC, Khatibzadeh S, Imamura F, Micha R, Shi P, Smith M, et al. Assessing global dietary habits: a comparison of national estimates from the FAO and the Global Dietary Database. Am J Clin Nutr. 2015; 101(5):1038–46. doi: 10.3945/ajcn.114.087403 PMID: 25788002
- Almendros S, Obrador B, Bach-Faig A, Serra-Majem L. Environmental footprints of Mediterranean versus Western dietary patterns: beyond the health benefits of the Mediterranean diet. Environmental Health. 2013; 12:118. doi: 10.1186/1476-069X-12-118 PMID: 24378069
- Arnoult MH, Jones PJ, Tranter RB, Tiffin R, Traill WB, Tzanopoulos J. Modelling the likely impact of healthy eating guidelines on agricultural production and land use in England and Wales. Land Use Policy. 2010; 27(4):1046–55.
- Aston LM, Smith JN, Powles JW. Impact of a reduced red and processed meat dietary pattern on disease risks and greenhouse gas emissions in the UK: a modelling study. BMJ Open. 2012; 2(5): e001072. doi: 10.1136/bmjopen-2012-001072 PMID: 22964113
- Audsley E, Angus A, Chatterton J, Graves A, Morris J, Murphy-Bokern D, et al. Food, land and greenhouse gases: the effect of changes in UK food consumption on land requirements and greenhouse gas emissions. The Committee on Climate Change, 2010.
- Audsley E, Brander M, Chatterton J, Murphy-Bokern D, Webster C, Williams A. How low can we go? An assessment of greenhouse gas emissions from the UK food system and the scope to reduce them by 2050. WWF-UK, 2009.
- Berners-Lee M, Hoolohan C, Cammack H, Hewitt CN. The relative greenhouse gas impacts of realistic dietary choices. Energy Policy. 2012; 43:184–90.
- 25. Biesbroek S, Bueno-de-Mesquita HB, Peeters PH, Verschuren WM, van der Schouw YT, Kramer GF, et al. Reducing our environmental footprint and improving our health: greenhouse gas emission and land use of usual diet and mortality in EPIC-NL: a prospective cohort study. Environmental Health. 2014; 13(1).
- 26. Capone R, Iannetta M, El Bilali H, Colonna N, Debs P, Dernini S, et al. A preliminary assessment of the environmental sustainability of the current Italian dietary pattern: water footprint related to food consumption. Journal of Food and Nutrition Research. 2013; 1:59–67.
- da Silva V, Maracaja K, Araujo L, Dantas Neto J, Aleixo D, Campos J. Water footprint of individuals with different diet patterns. Revista Ambiente & Água. 2013; 8:250–62.
- Fazeni K, Steinmüller H. Impact of changes in diet on the availability of land, energy demand, and greenhouse gas emissions of agriculture. Energy, Sustainability and Society. 2011; 1(1):1–14.

- 29. Freyer B, Weik S. Impact of different agricultural systems and patterns of consumption on greenhouse-gas emissions in Austria. 16th IFOAM Organic World Congress; June 16–20, 2008; Modena, Italy2008. http://orgprints.org/14832/1/14832.pdf (Accessed 15 June 2015).
- Germani A, Vitiello V, Giusti AM, Pinto A, Donini LM, del Balzo V. Environmental and economic sustainability of the Mediterranean Diet. International journal of food sciences and nutrition. 2014; 65 (8):1008–12. doi: 10.3109/09637486.2014.945152 PMID: 25088933
- Grabs J. The rebound effects of switching to vegetarianism: a microeconomic analysis of Swedish consumption behaviour. Ecological Economics. 2015; 116:270–9.
- Heller MC, Keoleian GA. Greenhouse gas emission estimates of U.S. dietary choices and food loss. Journal of Industrial Ecology. 2015; 19(3):391–401.
- Heller MC, Keoleian GA. Greenhouse gas emissions of the US diet: aligning nutritional recommendations with environmental concerns. Proceedings of the 9th International Conference on Life Cycle Assessment in the Agri-Food Sector; 9–10 October 2014; San Francisco2014. http://lcafood2014.org/ papers/42.pdf (Accessed 9 June 2015).
- Hendrie GA, Ridoutt BG, Wiedmann TO, Noakes M. Greenhouse gas emissions and the Australian diet—comparing dietary recommendations with average intakes. Nutrients. 2014; 6(1):289–303. doi: 10.3390/nu6010289 PMID: 24406846
- Hess T, Andersson U, Mena C, Williams A. The impact of healthier dietary scenarios on the global blue water scarcity footprint of food consumption in the UK. Food Policy. 2015; 50:1–10.
- Hoolohan C, Berners-Lee M, McKinstry-West J, Hewitt CN. Mitigating the greenhouse gas emissions embodied in food through realistic consumer choices. Energy Policy. 2013; 63:1065–74.
- Jalava M, Kummu M, Porkka M, Siebert S, Varis O. Diet change: a solution to reduce water use? Environmental Research Letters. 2014; 9:091003.
- Meier T, Christen O. Environmental impacts of dietary recommendations and dietary styles: Germany as an example. Environmental Science & Technology. 2013; 47(2):877–88.
- Meier T, Christen O, Semler E, Jahreis G, Voget-Kleschin L, Schrode A, et al. Balancing virtual land imports by a shift in the diet. Using a land balance approach to assess the sustainability of food consumption. Germany as an example. Appetite. 2014; 74:20–34. doi: 10.1016/j.appet.2013.11.006 PMID: 24269506
- 40. Noleppa S. Climate change on your plate. WWF Germany, 2012.
- 41. Noleppa S, von Witzke H. Tons for the trash. WWF-Germany, 2012.
- Pairotti M, Cerutti A, Martini F, Vesce E, Padovan D, Beltramo R. Energy consumption and GHG emission of the Mediterranean diet: a systematic assessment using a hybrid LCA-IO method. Journal of Cleaner Production. 2014; 103:507–16.
- 43. Peters CJ, Wilkins JL, Fick GW. Testing a complete-diet model for estimating the land resource requirements of food consumption and agricultural carrying capacity: The New York State example. Renewable Agriculture and Food Systems. 2007; 22(2):145–53.
- 44. Renault D, Wallender WW. Nutritional water productivity and diets. Agricultural Water Management. 2000; 45(3):275–96.
- Risku-Norja H, Kurppa S, Helenius J. Dietary choices and greenhouse gas emissions—Assessment of impact of vegetarian and organic options at national scale. Progress in Industrial Ecology. 2009; 6 (4):340–54.
- Roos E, Karlsson H, Witthoft C, Sundberg C. Evaluating the sustainability of diets-combining environmental and nutritional aspects. Environmental Science & Policy. 2015; 47:157–66.
- Saxe H. The New Nordic Diet is an effective tool in environmental protection: it reduces the associated socioeconomic cost of diets. Am J Clin Nutr. 2014; 99(5):1117–25. doi: <u>10.3945/ajcn.113.066746</u> PMID: 24670943
- **48.** Saxe H, Larsen TM, Mogensen L. The global warming potential of two healthy Nordic diets compared with the average Danish diet. Climatic Change. 2013; 116(2):249–62.
- Scarborough P, Appleby PN, Mizdrak A, Briggs ADM, Travis RC, Bradbury KE, et al. Dietary greenhouse gas emissions of meat-eaters, fish-eaters, vegetarians and vegans in the UK. Climatic Change. 2014; 125(2):179–92. doi: 10.1007/s10584-014-1169-1 PMID: 25834298
- Soret S, Mejia A, Batech M, Jaceldo-Siegl K, Harwatt H, Sabate J. Climate change mitigation and health effects of varied dietary patterns in real-life settings throughout North America. Am J Clin Nutr. 2014; 100(1):490S–5S.
- Temme EHM, van der Voet H, Thissen JTNM, Verkaik-Kloosterman J, van Donkersgoed G, Nonhebel S. Replacement of meat and dairy by plant-derived foods: estimated effects on land use, iron and SFA

intakes in young Dutch adult females. Public Health Nutrition. 2013; 16(10):1900–7. doi: 10.1017/ S1368980013000232 PMID: 23425363

- Thaler S, Zessner M, Weigl M, Rechberger H, Schilling K, Kroiss H. Possible implications of dietary changes on nutrient fluxes, environment and land use in Austria. Agricultural Systems. 2015; 136:14– 29.
- 53. Thompson S, Gower R, Darmon N, Vieux F, Murphy-Bokern D, Maillot M. A balance of healthy and sustainable food choices for France, Spain, and Sweden. WWF-UK, 2013.
- Trolle E, Mogensen L, Jørgensen M, Thorsen A. Climate friendly dietary guidelines. 9th International Conference on Life Cycle Assessment in the Agri-Food Sector; 8–10 October 2014; San Francisco2014. http://lcafood2014.org/papers/80.pdf (Accessed 11 June 2015).
- Tukker A, Goldbohm R, De Koning A, Verheijden M, Kleijn R, Wolf O, et al. Environmental impacts of changes to healthier diets in Europe. Ecological Economics. 2011; 70(10):1776–88.
- 56. Tyszler M, Kramer GF, Blonk H. Just eating healthier is not enough: studying the environmental impact of different diet scenarios for the Netherlands by linear programming. 9th International Conference on Life Cycle Assessment in the Agri-Food Sector; 8–10 October 2014; San Francisco, US2014. http:// lcafood2014.org/papers/191.pdf (Accessed 11 June 2015).
- van Dooren C, Marinussen M, Blonk H, Aiking H, Vellinga P. Exploring dietary guidelines based on ecological and nutritional values: a comparison of six dietary patterns. Food Policy. 2014; 44:36–46.
- Vanham D. The water footprint of Austria for different diets. Water Science & Technology. 2013; 67 (4):824–30.
- 59. Vanham D, Mekonnen MM, Hoekstra AY. The water footprint of the EU for different diets. Ecological Indicators. 2013; 32:1–8.
- **60.** Vieux F, Darmon N, Touazi D, Soler LG. Greenhouse gas emissions of self-selected individual diets in France: changing the diet structure or consuming less? Ecological Economics. 2012; 75:91–101.
- 61. Stamm A. Carbon footprint of diets of Norwegian households—status and potential reductions. Trondheim, Norway: Masters thesis: Norwegian University of Science and Technology, 2015.
- Tom M, Fischbeck P, Hendrickson C. Energy use, blue water footprint, and greenhouse gas emissions for current food consumption patterns and dietary recommendations in the US. Environ Syst Decis. 2016; 36:92–103.
- van Dooren C, Aiking H. Defining a nutritionally healthy, environmentally friendly, and culturally acceptable Low Lands Diet. Int J Life Cycle Ass. 2016; 21(5):688–700.
- Abeliotis K, Costarelli V, Anagnostopoulos K. The effect of different types of diet on greenhouse gas emissions in Greece. International Journal on Food System Dynamics. 2016; 7:36–49.
- Goldstein B, Hansen SF, Gjerris M, Laurent A, Birkved M. Ethical aspects of life cycle assessments of diets. Food Policy. 2016; 59:139–51.
- Donati M, Menozzi D, Zighetti C, Rosi A, Zinetti A, S F.. Towards a sustainable diet combining economic, environmental and nutritional objectives. Appetite. 2016;In Press.
- The Carbon Trust. The Eatwell Guide: a More Sustainable Diet. Methodology and Results Summary. London, UK: The Carbon Trust, 2016.
- Martin M, Oliveira F, Dahlgren L, Thorneus J. Environmental implications of Swedish food consumption and dietary choices. Stockholm, Sweden: IVL Swedish Environmental Research Institute, 2016.
- 69. Ranganathan J, Vennard D, Waite R, Dumas P, Lipinski B, Searchinger T. Shifting Diets for a Sustainable Food Future." Working Paper, Installment 11 of Creating a Sustainable Food Future. World Resources Institute: Washington, DC, 2016.
- Bryngelsson D, Wirsenius S, Hedenus F, Sonesson U. How can the EU climate targets be met? A combined analysis of technological and demand-side changes in food and agriculture. Food Policy. 2016; 59:152–64.
- Springmann M, Godfray HC, Rayner M, Scarborough P. Analysis and valuation of the health and climate change cobenefits of dietary change. Proc Natl Acad Sci U S A. 2016; 113(15):4146–51. doi: 10.1073/pnas.1523119113 PMID: 27001851
- 72. Horgan GW, Perrin A, Whybrow S, Macdiarmid JI. Achieving dietary recommendations and reducing greenhouse gas emissions: modelling diets to minimise the change from current intakes. Int J Behav Nutr Phy. 2016; 13.
- Davis K, Gephart J, Emery K, Leach A, Galloway J, D'Odorico P. Meeting future food demand with current agricultural resources. Global Environmental Change. 2016; 39(125–132).
- 74. Sabate J, Harwatt H, Soret S. Health outcomes and greenhouse gas emissions from varied dietary patterns—is there a relationship? Annals of Nutrition and Metabolism. 2015; 67:547–8.

- **75.** Perignon M, Masset G, Ferrari G, Barre T, Vieux F, Maillot M, et al. How low can dietary greenhouse gas emissions be reduced without impairing nutritional adequacy, affordability and acceptability of the diet? A modelling study to guide sustainable food choices. Public Health Nutr. 2016:1–13.
- Jalava M, Guillaume JHA, Kummu M, Porkka M, Siebert S, Varis O. Diet change and food loss reduction: What is their combined impact on global water use and scarcity? Earths Future. 2016; 4(3):62–78.
- Vanham D, Mak TN, Gawlik BM. Urban food consumption and associated water resources: The example of Dutch cities. 2016;- 565:- 239.
- Mekonnen MM, Hoekstra AY. National water footprint accounts: the green, blue and grey water footprint of production and consumption. Value of Water Research Report Series No.50. Delft, the Netherlands: UNESCO-IHE, 2011.
- 79. Milner J, Green R, Dangour AD, Haines A, Chalabi Z, Spadaro J, et al. Health effects of adopting low greenhouse gas emission diets in the UK. BMJ Open. 2015; 5(4):e007364. doi: <u>10.1136/bmjopen-2014-007364</u> PMID: 25929258
- Scarborough P, Allender S, Clarke D, Wickramasinghe K, Rayner M. Modeling the health impact of environmentally sustainable dietary scenarios in the UK. European Journal of Clinical Nutrition. 2012; 66(6):710–5. doi: 10.1038/ejcn.2012.34 PMID: 22491494
- Payne CL, Scarborough P, Cobiac L. Do low-carbon-emission diets lead to higher nutritional quality and positive health outcomes? A systematic review of the literature. Public Health Nutr. 2016:1–8.
- Thurstan RH, Roberts CM. The past and future of fish consumption: Can supplies meet healthy eating recommendations? Marine Pollution Bulletin. 2014; 89:5–11. doi: 10.1016/j.marpolbul.2014.09.016 PMID: 25261177
- Willett WC, Sacks F, Trichopoulou A, Drescher G, Ferro-Luzzi A, Helsing E, et al. Mediterranean diet pyramid: a cultural model for healthy eating. Am J Clin Nutr. 1995; 61(6 Suppl):1402S–6S. PMID: 7754995
- USDA. Dietary Guidelines for Americans. Washington, DC: U.S. Government Printing Office, 2010. http://health.gov/dietaryguidelines/dga2010/dietaryguidelines2010.pdf (Accessed 5 July 2015).
- Blauert E, Holt MH, Mithril C, Meyer C. Basis of the New Nordic Diet. University of Copenhagen, 2010. available: http://foodoflife.ku.dk/opus/english/wp/nordic_diet/basis_nnd/ (Accessed 5 July 2015).
- Roos E. Food Climate Research Network [Internet]2015. available: http://www.fcrn.org.uk/fcrn-blogs/ elin-roos/environmental-concerns-now-sweden%E2%80%99s-newly-launched-dietary-guidelines (Accessed 8 December 2015).
- Ministry of Health of Brazil. Dietary Guidelines for the Brazilian population. Ministry of Health of Brazil: Brasília, 2014. available: http://www.fao.org/nutrition/education/food-dietary-guidelines/regions/brazil/ en/ (Accessed 8 December 2015).
- Edjabou LD, Smed S. The effect of using consumption taxes on foods to promote climate friendly diets —The case of Denmark. Food Policy. 2013; 39:84–96.
- Briggs ADM, Kehlbacher A, Tiffin R, Garnett T, Rayner M, Scarborough P. Assessing the impact on chronic disease of incorporating the societal cost of greenhouse gases into the price of food: an econometric and comparative risk assessment modelling study. BMJ Open. 2013; 3(10).
- Wirsenius S, Hedenus F, Mohlin K. Greenhouse gas taxes on animal food products: rationale, tax scheme and climate mitigation effects. Climatic Change. 2011; 108(1–2):159–84.
- Wilson N, Nghiem N, Mhurchu CN, Eyles H, Baker MG, Blakely T. Foods and Dietary Patterns That Are Healthy, Low-Cost, and Environmentally Sustainable: A Case Study of Optimization Modeling for New Zealand. PLoS One. 2013; 8(3).
- 92. Macdiarmid J. Seasonality and dietary requirements: will eating seasonal food contribute to health and environmental sustainability? Proceedings of the Nutrition Society. 2014; 73:368–75. doi: 10.1017/ S0029665113003753 PMID: 25027288
- Weber CL, Matthews HS. Food-miles and the relative climate impacts of food choices in the United States. Environ Sci Technol. 2008; 42(10):3508–13. PMID: 18546681
- Milward DJ, Tara G. Food and the planet: nutritional dilemmas of greenhouse gas emission reductions through reduced intakes of meat and dairy foods. Proceedings of the Nutrition Society. 2010; 69:103– 18. doi: 10.1017/S0029665109991868 PMID: 20003639
- 95. Gill M, Smith P, Wilkinson JM. Mitigating climate change: the role of domestic livestock. Animal. 2010; 4(3):323–33. doi: 10.1017/S1751731109004662 PMID: 22443938
- 96. Masset G, Vieux F, Verger EO, Soler LG, Touazi D, Darmon N. Reducing energy intake and energy density for a sustainable diet: a study based on self-selected diets in French adults. Am J Clin Nutr. 2014; 99(6):1460–9. doi: 10.3945/ajcn.113.077958 PMID: 24695893

- 97. Rao M, Afshin A, Singh G, Mozaffarian D. Do healthier foods and diet patterns cost more than less healthy options? A systematic review and meta-analysis. BMJ Open. 2013; 3(12):e004277. doi: 10. 1136/bmjopen-2013-004277 PMID: 24309174
- Niebylski ML, Redburn KA, Duhaney T, Campbell NR. Healthy food subsidies and unhealthy food taxation: A systematic review of the evidence. Nutrition. 2015; 31(6):787–95. doi: 10.1016/j.nut.2014.12. 010 PMID: 25933484
- **99.** Loladze I. Hidden shift of the ionome of plants exposed to elevated CO2 depletes minerals at the base of human nutrition. eLife. 2014; 3:e02245. doi: 10.7554/eLife.02245 PMID: 24867639